

Dance  
Dance  
evolution™  
SUPERNOVA

EVERYONE 10+  
TM  
**E**  
10+  
CONTENT RATED BY  
ESRB

KONAMI

**WARNING: READ BEFORE USING YOUR PLAYSTATION®2 COMPUTER ENTERTAINMENT SYSTEM.**

A very small percentage of individuals may experience epileptic seizures when exposed to certain light patterns or flashing lights. Exposure to certain patterns or backgrounds on a television screen or while playing video games, including games played on the PlayStation 2 console, may induce an epileptic seizure in these individuals. Certain conditions may induce previously undetected epileptic symptoms even in persons who have no history of prior seizures or epilepsy. If you, or anyone in your family, has an epileptic condition, consult your physician prior to playing. If you experience any of the following symptoms while playing a video game — dizziness, altered vision, eye or muscle twitches, loss of awareness, disorientation, any involuntary movement, or convulsions — **IMMEDIATELY** discontinue use and consult your physician before resuming play.

**WARNING TO OWNERS OF PROJECTION TELEVISIONS:**

Do not connect your PlayStation 2 console to a projection TV without first consulting the user manual for your projection TV, unless it is of the LCD type. Otherwise, it may permanently damage your TV screen.

**USE OF UNAUTHORIZED PRODUCT:**

The use of software or peripherals not authorized by Sony Computer Entertainment America may damage your console and/or invalidate your warranty. Only official or licensed peripherals should be used in the controller ports or memory card slots.

**HANDLING YOUR PLAYSTATION 2 FORMAT DISC:**

- This disc is intended for use only with PlayStation 2 consoles with the NTSC U/C designation.
- Do not bend it, crush it or submerge it in liquids.
- Do not leave it in direct sunlight or near a radiator or other source of heat.
- Be sure to take an occasional rest break during extended play.
- Keep this compact disc clean. Always hold the disc by the edges and keep it in its protective case when not in use. Clean the disc with a lint-free, soft, dry cloth, wiping in straight lines from center to outer edge. Never use solvents or abrasive cleaners.

# TABLE OF CONTENTS

INTRODUCTION.....	1
GETTING STARTED.....	2
USING THE CONTROLLER.....	3
BASIC GAME CONTROLS.....	3
USING THE EYETOY™ USB CAMERA (FOR PLAYSTATION®2).....	4
USING THE DANCE DANCE REVOLUTION® CONTROLLER.....	5
HOW TO PLAY.....	7
STARTING THE GAME.....	7
STELLAR MASTER MODE.....	9
GAME MODE.....	9
WORKOUT MODE.....	9
ADVANCED MODE.....	10
TRAINING MODE.....	11
EDIT MODE.....	11
ONLINE PLAY.....	11
LINK MODE.....	12
RECORDS.....	12
OPTIONS.....	13
SHOP.....	13
MUSIC CREDITS.....	14
LEGAL.....	17
ONLINE USER AGREEMENT.....	18

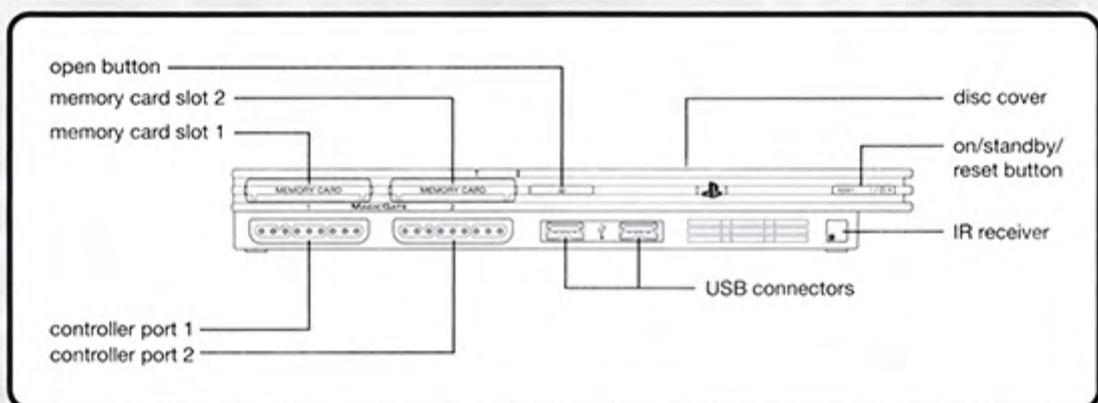
## INTRODUCTION

Thank you for purchasing Konami's **Dance Dance Revolution SuperNOVA**. For best results, we recommend you read through this manual prior to playing the game.

Konami is constantly striving to improve the quality of its products to give our customers the best gaming experience possible. As a result, there may be some slight differences between versions of the same product, depending on when and where you played the game.

**Dance Dance Revolution SuperNOVA** is an original game product created by KONAMI CORPORATION and Konami Digital Entertainment, Inc. The parties reserve, jointly or individually, the copyrights and other intellectual property rights with respect to this game product. This product is licensed for private, non-commercial use only. Any other use is strictly prohibited without the expressed, written permission of Konami Digital Entertainment, Inc.

## GETTING STARTED



Set up your PlayStation<sup>®</sup>2 console according to the instructions in the manual. Make sure the MAIN POWER switch (located in the back of the console) is turned ON. Press the RESET button. When the power indicator turns green, press the OPEN button and the disc tray will open. Place the **Dance Dance Revolution SuperNOVA** disc on the disc tray with the label side facing up. Press the OPEN button again and the disc tray will close. Attach a DUALSHOCK<sup>®</sup>2 analog controller and other peripherals, as appropriate. Follow on-screen instructions and refer to this manual for information on using the software.

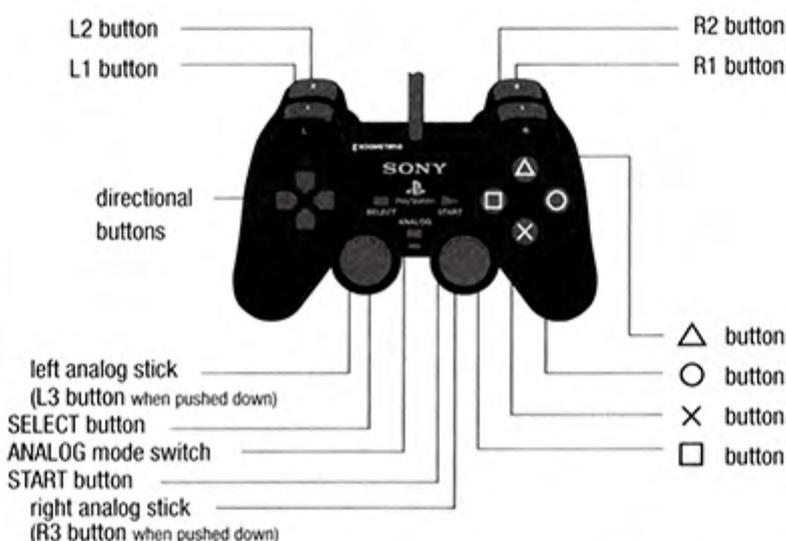
### **MEMORY CARDS (8MB)(FOR PLAYSTATION<sup>®</sup>2)**

To save game settings and progress, insert a memory card (8MB)(for PlayStation<sup>®</sup>2) into MEMORY CARD slot 1 of your PlayStation<sup>®</sup>2 console. You can load saved game data from the same card or any memory card (8MB)(for PlayStation<sup>®</sup>2) containing previously saved games.

**NOTE:** **Dance Dance Revolution SuperNOVA** uses at least 191KB of memory card data to save each game. Make sure there is enough free space on your memory card before starting play. Do not insert or remove a memory card while saving/loading games or after the power has been turned ON.

# USING THE CONTROLLER

## DUALSHOCK™2 ANALOG CONTROLLER CONFIGURATIONS



## BASIC GAME CONTROLS

### MENU CONTROLS

These buttons control up, down, left and right movements.

- Up / Cancel ..... Directional buttons
- Right / Confirm Selection ..... button
- Down / Confirm Selection ..... button
- Left ..... button

These buttons are used in

EDIT MODE. See page 11 ..... **L1**, **L2**, **R1**, **R2** buttons  
for EDIT MODE details.

Cancel ..... button

Start Game and QuickMenu ..... button


Resets the current game and returns to the Title Screen

..... + buttons

Pressing the button while pressing the button during the game will return you to the Title Screen. The red mode indicator on the controller will not light, regardless of the setting in the Option Window.



**NOTE:** Some button functions may be different depending on the mode you are playing. Follow the on-screen instructions or refer to the other sections in this instruction manual for more information.

## USING THE EYETOY™ USB CAMERA (FOR PLAYSTATION®2)

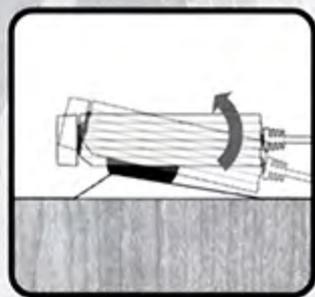



1. Insert the EyeToy™ USB camera (for PlayStation®2) into either the upper or lower USB connector on the front of the console. The LED power indicator (blue) should be on.

2. Place the camera on top of or immediately below your television and stand back between 5 to 7 feet.



3. Rotate the manual focus ring to focus the lens. Try to ensure that your body shape is clearly defined on the screen. If your television is positioned on the floor, simply tilt the EyeToy™ USB camera (for PlayStation®2) upwards. If the EyeToy™ USB camera (for PlayStation®2) is too high, tilt it downwards. You can also swivel the camera base left and right to reposition the camera.



**NOTE:** Players of different heights should tilt the angle of the camera for extra convenience. **DO NOT** move the whole camera, just tilt it gently.

**TIP:** By all means find a waving style that suits you, but it is recommended to wave with your fingers apart as this creates more motion feedback.

**TIP:** Make sure that there is no movement in the background as background motion may hinder gameplay.

**TIP:** Make sure you have enough room to play. Consider the space around you and watch out for shelves, doors, walls, pets and above all, other people.

# **USING THE DANCE DANCE REVOLUTION® CONTROLLER**

## **! CAUTIONS (PLEASE READ BEFORE PLAYING) !**

- Please read the manual included with the DDR Controller in addition to this manual before use.
- The DDR Controller should be used with care to avoid injury. Konami will not be liable from injuries resulting from improper use of the DDR Controller.
- Bare feet should be used to operate the DDR Controller. Do not use with shoes or stocking feet.
- Persons with heart and respiratory problems, physical impairments (such as, but not limited to, back, joint, foot, musculature, and circulatory problems) that limit physical activity, are pregnant, or have been advised by their physician to limit their physical activity should not use the DDR Controller.
- Persons under the influence of alcohol, or drugs that could impair a person's sense of balance, should not use the DDR Controller.
- The DDR Controller should be used on a clean, flat surface. Do not use the DDR Controller on concrete, rock or any surface with sharp or abrasive objects.
- Remove furniture or other objects in proximity to the DDR Controller, and use it in an area with plenty of space, away from walls or windows.
- Keep the DDR Controller away from open flame and other heat sources.
- Do not use the DDR Controller on a wet surface.
- Small children should be monitored at all times when using the DDR Controller.
- The cord for the DDR Controller should be placed properly to avoid risk of tripping persons.
- If two DDR Controllers are being used, make sure the DDR Controllers are far enough apart to avoid injury to players.
- When the DDR Controller is not in use, it should be removed from the playing area and stored properly.
- The DDR Controller is a delicate piece of machinery. Do not dismantle, modify, or intentionally abuse the DDR Controller. Such actions can void your warranty.
- Audio and video disruptions may occur during gameplay due to floor vibrations. Adjust the location of the DDR Controller to correct this problem.
- Please do not play the game at times when the noise or vibrations may disturb your neighbors.

# USING THE DANCE DANCE REVOLUTION® CONTROLLER



**SELECT button:** Cancel

**START button:** Start Game/  
Open QuickMenu

**X button:** Confirm Selection

**O button:** Confirm Selection

**Directional Arrows:**

Step on the arrows that correspond to the dance steps on the screen. During a freeze arrow, stand on the corresponding arrow through the entire duration of the arrow.

**SELECT button + START button:**  
Resets the current game and returns to the Title Screen.

**NOTE:** Some button functions may be different depending on the mode you are playing. Follow the on-screen instructions or refer to other sections in this instruction manual for more information.

## HOW TO PLAY

Dance Dance Revolution SuperNOVA is a game that combines quick reflexes and timing with dance music. All you have to do is press the correct directional buttons or Directional Arrows on the DDR Controller that correspond to the arrow(s) that appear on-screen. The correct dance arrow must be pressed when it crosses the permanent arrows inside the Step Zone. The Step Zone for each player is located in the upper part of the screen.

Build up your dance meter and continue to the next stage by successfully completing the dance steps. However, if you continue to miss dance arrows, the dance meter level drops. If the meter drops to zero, the game will end.

**TIP:** Listen to the music as you play and press the arrows to the rhythm of the beat.



## STARTING THE GAME

After the introductory logos are displayed, the Title Screen will appear. Press the ,  or  button to bring up the MODE SELECT Screen. Use the directional buttons to scroll UP and DOWN to choose a mode and press the ,  or  button to confirm your selection.

**NOTE:** There are many different songs and modes in Dance Dance Revolution SuperNOVA. Some songs, modes, and characters cannot be played until specific mission targets are cleared. Do your best and try to unlock them all!

## ***STARTING THE GAME***

***Stellar Master Mode:*** Prove your worth as a true dancing master by completing this mode. Work your way through the Stellar Joints and try your hand at the Trials and Showdowns to collect VIP cards.

***Game Mode:*** This mode is similar to the game mode found in other versions of DDR®. If you have an EyeToy™ USB camera (for PlayStation®2) connected to your game system the Hands & Feet difficulty setting can be enabled in GAME MODE.

***Workout Mode:*** Have fun while burning off those calories! WORKOUT MODE allows you to count the number of calories consumed during play. Access WORKOUT MODE to change your personal Workout Settings and view your historical workout data.

***Advanced Mode:*** A mode for advanced players to test their skills with different rule sets. There are modes for two players, a Battle Mode for one player to play against the computer or a friend and a Course Mode to play through multiple songs in a row.

**NOTE:** When you start playing, only Battle Mode and Course Mode will be available. The remaining modes must be unlocked before playing.

***Training Mode:*** Having trouble with a particular song? Then this is the place to be! TRAINING MODE allows you to break down a difficult piece step-by-step so you can master the fanciest footwork.

***Edit Mode:*** This mode allows players to create original dance routines to any song. The dance steps can be saved and re-played in DDR SuperNOVA.

**NOTE:** Interchanging edit data only works with the same songs that exist in each game.

***Online Mode:*** You can connect to the Internet to play against other players or chat.

***Link Mode:*** In this mode, you can link to the arcade version of the DDR SuperNOVA game, create link data or view results from the arcade version.

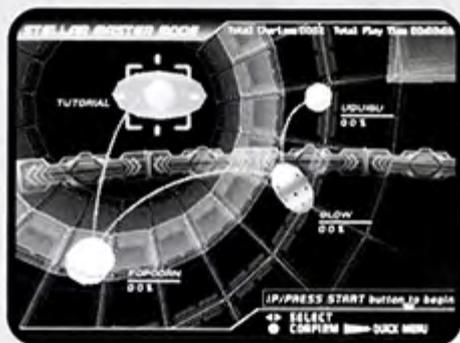
***Records:*** Check out your High Scores for each section.

***Options:*** Adjust settings for sound, display, gameplay and view the credits.

***Shop:*** Purchase new songs, courses and more with the points that you have earned while playing the game

## STELLAR MASTER MODE

Work your way through the many Stellar Joints and collect all of the VIP Cards. At each Stellar Joint, complete a set number of Trials and then try to win the Showdown to get a VIP Card. Each Stellar Joint has a name and the songs you can choose from and the dancing characters are different. The Stellar Joints you can go to will change depending on the VIP Cards you have. Trials can be completed by fulfilling a set of conditions and these conditions can be affected by the difficulty setting and gameplay options. Upon completing enough Trials, you can try the Showdown, comprised of a number of Drills, to successfully win a VIP Card. There are three types of VIP Cards in each Stellar Joint, depending on the difficulty level played. Drills you have tried once can be played again in Training, which allows you time to practice in order to complete the Showdown. Refer to the on-screen instructions for further information.



## GAME MODE

This mode is similar to the game mode found in other versions of DDR. Choose your play style (Single, Versus, Double, Hands & Feet), select your mode (Tutorial, Easy, Medium, Hard, All Music), select your music and step difficulty (Beginner, Basic, Difficult, Expert, Challenge), access personalized Edit Data (if available), change gameplay options (if necessary) and then begin playing a series of songs. Refer to the on-screen instructions for further information.



## WORKOUT MODE



In WORKOUT MODE, you can change the pattern of the steps to give you an effective aerobic workout, or play Courses that are best suited for burning calories.

You can view your workout data in a number of fun ways, such as tracking the total number of calories you've burned, or converting


your data to give the total distance ran. DDR SuperNOVA will track your distance in 10 mile blocks. You can also input your weight and save it as a graph, so use it to plan your fitness regimen!

Up to 10 different players can track their data in WORKOUT MODE by saving play data to a User File.

Refer to the on-screen instructions for further information.

## **ADVANCED MODE**

Geared towards advanced players, you can enjoy playing the game under more challenging rules. Advanced Mode features five different types of gameplay. Initially only the COURSE mode and Battle Mode are available. You will have to unlock the rest by achieving certain targets while playing DDR SuperNOVA.



**COURSE:** Play a series of predetermined songs. You can also create your own original Course to play.

**BATTLE:** A mode in which you can build up power in your Attack Meter to attack your opponent as you play. You can play with two players or alone against the computer.

**ENDLESS:** Keep on playing until the dance meter runs out. You can opt to only play songs of your own choosing, or add various Options to the game.

**SURVIVAL:** Get a rating of GOOD or lower 4 times, and the game ends immediately! This mode is for expert players. See how long you can keep playing.

**COMBO CHALLENGE:** The game is over once your COMBO ends! This mode is for super expert players. See how long you can continue to earn a COMBO.

Refer to the on-screen instructions for further information.


## TRAINING MODE

The TRAINING MODE is designed to help you practice any songs featured in DDR SuperNOVA. This mode is especially useful when learning harder songs at higher difficulty levels. You can practice the entire song or concentrate on a specific portion of a song that gives you the most trouble. Choose the song you wish to practice and press the  $\times$  or  $\circ$  button to bring up the Training Menu. Refer to the on-screen instructions for further information.



## EDIT MODE

EDIT MODE enables you to create a custom designed dance routine for any song featured in DDR SuperNOVA. Dance routines can be saved to a memory card (8MB)(for PlayStation<sup>®</sup>2) for future playback or editing. Additionally the dance routines can be used in GAME MODE and TRAINING MODE. Refer to the on-screen instructions for further information.



**NOTE:** A DUALSHOCK<sup>®</sup>2 analog controller is required when creating edit data in EDIT MODE.

## ONLINE PLAY

Compete with other players online, and fight for a place in the worldwide Internet rankings!

Before starting Online Play, ensure that the Network Adaptor (Ethernet/modem) (for PlayStation<sup>®</sup>2) is connected correctly. If the Network Adaptor (Ethernet/modem) (for PlayStation<sup>®</sup>2) is not properly connected, reconnect it and restart before attempting to enter Online Play mode. Refer to the on-screen instructions for further information.



**NOTE:** Network settings can be created using the Network Adaptor Start-Up Disc included with the Network Adaptor (Ethernet/modem) (for PlayStation<sup>®</sup>2).

## LINK MODE


You can use this mode to link to the DDR SuperNOVA arcade machines that support this function. To link without using an Edit Library, you will need supported Link Data.

To use Link Mode for the first time, you must use "Link Data Create" to create new Link Data. Once you have created Link Data, you can use it to link to arcade machines that support this function.

After you have created Link Data, you can load this data using "Link Data Load." Use "Name Entry" to enter the name you will use in the arcade machine, and use "Link Data Save" to save. If you do not save, your results will not be reflected.

Insert a memory card (8MB)(for PlayStation®2) into an arcade machine that supports this function, then use the Arcade Link to view various information written into the Link Data. If there is no Arcade Link, some parts of the menu will not appear.

**WARNING:** You can use the Edit Library from this game in "DDR SuperNOVA" series arcade machines that support the memory card (8MB)(for PlayStation®2). Please read the warning on the arcade machine carefully, and follow the instructions. Also, if you use your memory card (8MB)(for PlayStation®2) in an arcade machine, there is a small chance that the data saved to your memory card (8MB)(for PlayStation®2) could be lost. We recommend that you back-up your data frequently onto another memory card (8MB)(for PlayStation®2) and use a dedicated memory card (8MB)(for PlayStation®2) specifically for this function that does not contain save data from other games. Konami is not responsible for lost data for any reason.



## RECORDS

Keep track of your progress and view your all time high scores! You can view scores from any of the following categories: High Scores, Advanced Mode [COURSE/NORMAL], Advanced Mode [COURSE/CHALLENGE], Advanced Mode [ENDLESS], Advanced Mode [SURVIVAL], Advanced Mode [COMBO CHALLENGE], and Hands & Feet. Refer to the on-screen instructions for further information.



## OPTIONS

The OPTIONS MODE contains a variety of settings that you can configure to suit your personal tastes. Press the ▲ and ▼ directional buttons to cycle through the desired options and press the ◀ and ▶ directional buttons to change settings. After all settings have been adjusted, highlight EXIT and press the ⊗ or ⊙ button to confirm the settings and return to the previous menu. Cancel a selection with the △ or ■ buttons. Refer to the on-screen instructions for further information.




**NOTE:** This game is presented in Dolby® Pro Logic® II surround sound. Connect your game console to a sound system with Dolby Pro Logic, Dolby Pro Logic II, or Dolby Pro Logic IIx decoding to experience the excitement of surround sound. You may need to enable Dolby Pro Logic II in the audio options menu of the game.

## SHOP

SHOP MODE is where you can unlock a number of great items by using the dance points you earned by playing. As you play through the game, more and more items will become available. Can you unlock it all?

**NOTE:** In order to purchase an item, you must have enough dance points in the bank. The game will display the current amount of dance points in the lower right hand corner of the screen. If this number is lower than the cost of the item you want to buy you will be unable to purchase it.

**TIP:** If you don't have enough money to purchase an item right away, simply play some more songs. Every song you successfully complete will add more dance points to your bank!



# MUSIC CREDITS

## **Battle Without Honor Or Humanity**

Performed by Tomoyasu Hotei

Written by Tomoyasu Hotei

Published by EMI April Music Inc. (ASCAP)

International Copyright Secured. All Rights Reserved. Used By Permission.

Courtesy Of EMI Records

Under license from EMI Film & Television Music

## **CENTERFOLD (130BPM move it remix)**

P+C 2002 Beatdisaster records GmbH

Produced by Udo Niebergall & Eric Sneo for Beatdisaster records.

Vocals by Franky Gee, Illi Love. Additional Vocals by M. Ball, Dunja, U. Niebergall, E. Sneo.

Written by Seth Justman

Published by Center City Music (ASCAP) admin. by Bug & PAL-PARK MUSIC

## **COME CLEAN**

Written by Kara Dioguardi and John Shanks

Published by EMI Blackwood Music Inc.

International Copyright Secured. All Rights Reserved. Used By Permission.

© 2003 WB MUSIC CORP. (ASCAP), DYLAN JACKSON MUSIC (ASCAP) AND K'STUFF PUBLISHING (BMI)

ALL RIGHTS ON BEHALF OF ITSELF AND DYLAN JACKSON MUSIC ADMINISTERED BY WB MUSIC CORP.

ALL RIGHTS RESERVED. USED BY PERMISSION.

## **Dance, Dance**

Sony/ATV Songs LLC/Chicago X Softcore Songs (BMI)

Performed by Fall Out Boy

© 2005 The Island Def Jam Music Group

Courtesy of The Island Def Jam Music Group under license from Universal Music Enterprises

## **Do You Want To**

Written by ROBERT HARDY, ALEX KAPRANOS, NICHOLAS MCCARTHY, PAUL THOMPSON

Performed by Franz Ferdinand

Courtesy of Domino Recording Co. and Epic Records

By Arrangement With Sony BMG Music Entertainment

UNIVERSAL-POLYGRAM INT. PUBL., INC. on behalf of UNIVERSAL MUSIC PUBL. LTD.

## **FRECKLES (KCP Re-Edit)**

Written by: Yoshihito Onda and Yuki

Published by Songs of Windswept Pacific (BMI) o/b/o Fujipacific Music, Inc

Performed by Tiggy

Courtesy Of EMI Records

Under license from EMI Film & Television Music.

## **Funkytown**

Performed by Lipps, Inc.

Written by Greenberg

© 1979 The Island Def Jam Music Group

Courtesy of The Island Def Jam Music Group under license from Universal Music Enterprises

© 1980 Rick's Music, Inc. (BMI) & Red Sea Songs (BMI)

All Rights Administered By Rightsong Music, Inc.

All Rights Reserved. Used By Permission.

## **Girls Just Wanna Have Fun**

Performed by Cyndi Lauper

Courtesy of Epic Records

By Arrangement With Sony BMG

Music Entertainment

Sony/ATV Tunes LLC (ASCAP)

## **HEAVEN IS A PLACE ON EARTH (German Election Mix)**

Written by Ellen Shipley and Rick Nowels

Published by EMI Virgin Songs, Inc. (BMI) and EMI April Music Inc. (ASCAP)

International Copyright Secured. All Rights Reserved. Used By Permission.

By courtesy of EMI Music Germany GmbH & Co. KG.

# MUSIC CREDITS

## **JERK IT OUT**

UNIVERSAL MUSIC CORP. on behalf of TELEGRAM PUBL. AB

Performed by Caesars

Courtesy of Astralwerks

Under license from EMI Film & Television Music

## **L.E.F. (Loud Electronic Ferocious)**

Written by: Ferry Corsten

Produced by: Ferry Corsten

Published by: Songs of Windswept Pacific (BMI) o/b/o Basart International

Music Publishing and Corsten Music Publishing (Strengtholt Music Group)

P & C 2006 Flashover Recordings B.V. Under exclusive license in to Ultra Records, Inc.

## **Let's Dance**

Written and Performed by David Bowie

Jones Music America (ASCAP)

Courtesy of RZO Music, Inc.

## **MR.DABADA (Groove Wonder Remix)**

Performed by Carlos Jean

Written by Carlos Jean Arriaga

© WARNER/CHAPPELL MUSIC SPAIN, S.A. (SGAE) ALL RIGHTS ADMINISTERED BY WARNER/CHAPPELL MUSIC SPAIN, S.A.

ALL RIGHTS RESERVED. USED BY PERMISSION.

Courtesy Of EMI Records

Under license from EMI Film & Television Music

## **Robogirl**

Written, Produced, and Mixed by The Crystal Method

Published by Lap Dance Music (ASCAP)/Why Do You Care Music (BMI)

Courtesy of Tiny E Records

© 2006 Tiny E Records

## **Shivers (Radio Edit)**

Written and produced by Armin van Buuren

Published by Nimra Publishing, Admin. by Cloud 9 Music Publishing Holland

Produced by Armin van Buuren.

© 2005 Armin Audio BV

© 2005 Armada Music B.V.

Under exclusive license to Ultra Records, Inc.

## **Shout**

Performed by Luluwritten by Ronald Isley, Rudolph Isley and O'Kelly Isley

Published by EMI Virgin Songs, Inc. d/b/a EMI Longitude Music (BMI)

International Copyright Secured. All Rights Reserved. Used By Permission.

Courtesy of Decca Music Group Limited under license from Universal Music Enterprises

## **SINCE U BEEN GONE**

Kelly Clarkson "SINCE U BEEN GONE" RCA Records Label

50% Zomba Enterprises, Inc. o/b/o Zomba Music Publishers Ltd.

Maratone AB

## **The Other Side (radio mix)**

100% Careers - BMG Music Publishing, Inc. (BMI) o/b/o Arabella

Musikverlag GMBH, Sights and Sounds Publishing GMBH

Performed by Paul Van Dyk featuring Wayne Jackson

Courtesy of Mute Records

Under license from EMI Film & Television Music

## **MUSIC CREDITS**

### **Turn On the Music (Axwell Radio Edit)**

Written by Roger Sanchez and Helienne Lindvall.

Published by Indeep Music and BMG Music Publishing Scandinavia.

Produced and performed by Roger Sanchez for Indeep Productions Inc/Unmanageable Artists.

Additional Keyboards by Scars. Vocals by GTO. Mix Engineer Doug Deangelis. Recorded and mixed at Island Life Studios, Ibiza © Indeep Productions

Track 3: Remix and additional production by Axwell at Groove Motel, Stockholm for Phonetic Music Management [www.phoneticmusic.com](http://www.phoneticmusic.com)

© & © 2005 Stealth Records under exclusive license to Ultra Records, Inc.

**BMG SONGS, INC. (ASCAP)**

o/b/o BMG Music Publishing Scandinavia

C/o Unmanageable Artists, Obiplein 18G, 1094 RB, Amsterdam

### **Video Killed The Radio Star**

Written by GEOFFREY

Performed by The Buggles

DOWNES, TREVOR CHARLES HORN, BRUCE MARTIN WOOLLEY

Published by UNIVERSAL - POLYGRAM INTERNATIONAL PUBLISHING, INC. on behalf of UNIVERSAL - ISLAND MUSIC LTD.

Used by permission of Carbert Music Inc. on behalf of Carlin Music Corp.

© 1979 Universal-Island Records Ltd.

Courtesy of Universal-Island Records Ltd. under license from Universal Music Enterprises

## **LEGAL**

RSA BSAFE® SSL-C and Crypto-C software from RSA Security Inc. have been installed. RSA is a registered trademark of RSA Security Inc. BSAFE is a registered trademark of RSA Security Inc. in the United States and other countries. RSA Security Inc. All rights reserved.

This product uses DNAS (Dynamic Network Authentication System), a proprietary authentication system created by Sony Computer Entertainment Inc., to provide security and to help protect copyrighted content. The unauthorized transfer, exhibition, export, import or transmission of programs and devices circumventing its authentication scheme may be prohibited by law.

AVE-TCP by ACCESS CO., LTD. is adopted for the Internet function of this product. AVE and AVE-TCP are trademarks or registered trademarks of ACCESS CO., LTD. in Japan and other countries.

Copyright © 1986-2006 ACCESS CO., LTD.

This software uses fonts produced by Fontworks Japan, Inc. Fontworks Japan, Fontworks, and font names are trademarks or registered trademarks of Fontworks Japan, Inc.

# ONLINE USER AGREEMENT

## (DANCE DANCE REVOLUTION SUPERNOVA)

PLEASE READ THIS ONLINE USER AGREEMENT CAREFULLY AND INDICATE WHETHER OR NOT YOU AGREE TO ITS TERMS BY SELECTING THE "AGREE" OR "DISAGREE" BUTTON. IF YOU SELECT THE "DISAGREE" BUTTON YOU WILL NOT BE ABLE TO PLAY THE ONLINE PORTION OF THIS GAME ("Online Game").

**1. ACCEPTANCE OF AGREEMENT.** This Agreement can be accepted only by an adult 18 years or older. By clicking selecting the "AGREE" button, you affirm that you are an adult 18 years or older and you are accepting this Agreement on your own behalf or on behalf of your minor child (under 18).

**2. GRANT OF LICENSE.** Subject to the terms and conditions of this Agreement, KONAMI grants you a non-exclusive, limited right to use the Online Game for play on a PlayStation<sup>2</sup> computer entertainment system only. You may not (i) sublicense the Online Game, (ii) modify, adapt, translate, reverse engineer, decompile or disassemble the Online Game, (iii) attempt to create the source code from the object code for the Online Game, or (iv) use it in any way not expressly authorized in writing by KONAMI. (v) develop, use or distribute or have developed, used or distributed any software affecting or interfering the operation or contents of the Online Game, (vi) interfere, including, but not limited to, by the unauthorized or illegal access to the server or official site of the Online Game, the operation of the Online Game.

**3. COLLECTION OF INFORMATION.** When you login to play the Online Game, KONAMI may retrieve information about the hardware, software and online connection you are using for copy protection, administration of the game site, account blocking, system, rules or game management and other purposes. Before you can play the Online Game, you will be asked to create an account with a user, player or other game name ("Game Name") and password. You may also be asked to select or provide additional information for a game profile. This Online Game does not collect any personally identifying information. KONAMI may record your in-game chat and messaging. For further information about KONAMI's privacy policy, including any changes in such policy, refer to the privacy policy statement on the applicable online website.

**4. PROTECTION OF IDENTITY.** When you choose a Game Name, choose an alias to protect your identity. Avoid using any part of your Game Name in your password. When you choose a password, choose a unique combination of letter and numbers that is unrelated to your Game Name or to any information you may share with other players in the Online Game. KONAMI will not ask you for your password and you should not provide this information to any third party. You agree that you have no expectation of privacy or confidentiality in the personal information you may intentionally or unintentionally disclose through login, game play and chat. Any personal information that you disclose through login, game play and chat will be seen by others and may be used by them to send you unwanted messages or communications or otherwise contact you. You should avoid saying anything personally identifying in chat. KONAMI has no liability for any disclosure of your personal information through a violation of this Agreement by you or by any other player.

**5. ONLINE CONTENT.** When you play, you agree to be respectful of your fellow players and never to engage in any behavior that would be abusive or offensive to other players, disruptive of the game experience, fraudulent or otherwise illegal. This includes but is not limited to:

(a) Harassing or intimidating other players while chatting or playing this Online Game or using information obtained while chatting or playing this Online Game to harass or intimidate fellow players outside of the Online Game;

(b) Using language, selecting names or creating any other content that is racially, ethnically or religiously offensive, sexually abusive, obscene or defamatory;

(c) Using content that is commercial in nature such as advertisements, solicitation and promotions for goods or services;

(d) Using as Game Name the real name of any other person or using any word or phrase that is proprietary to any third party such as a brand name or a company name;

(e) Disrupting the normal flow of chat in Online Game chat rooms;

(f) Making a false report of user abuse to Consumer Services at the number described in the manual of this software ("Consumer Service");

(g) Violation of any law including but not limited to laws related to copyright, trademark, defamation, invasion of privacy, identity theft, hacking and the distribution of counterfeit software.

If you violate this Agreement in any manner, KONAMI may at its discretion and without notice to you temporarily or permanently block your account in this Online Game and any related games. In appropriate cases, KONAMI may bring legal action against you or cooperate in any government or private legal action or investigation relating to your conduct within the Online Game. To report violations of this Agreement or to inquire about a blocked account, call Consumer Services. KONAMI has no liability for any violation of this Agreement by you or by any other player.

You expressly agree that all use of the Online Game is at your sole risk, and you shall be solely liable for any claims, damages and losses arising out of your use of the Online Game. You shall indemnify, defend and hold harmless KONAMI from any claim, damage or loss made against KONAMI regarding your use of the Online Game.

You shall, in your sole discretion, avoid the excessive use of the Online Game so as not to disturb your health and sound life. KONAMI will not be liable for any social, mental, physical damages caused by the excessive use of the Online Game. Any troubles and/or conflict of interests among the users of the Online Game shall be resolved among such parties and KONAMI does not assume any liability or responsibility regarding such troubles and/or conflict of interests.

KONAMI may, upon prior notice to you, add, modify or delete your Game Name, date and records of the Online Game (collectively, "Player's Information"). In case of emergency, KONAMI may add, modify or delete your Player's Information without prior written notice to you.

KONAMI reserves the right to monitor your communications in the Online Game or in the message boards. KONAMI does not assume any responsibility or liability for any content that you or other users communicate on the Online Game or in the message boards ("User Content"). KONAMI reserves the right to remove, at its sole discretion, any User Content. KONAMI does not assume any liability for any removal, failure to remove, or any delay in removing the User Content.

**6. INTELLECTUAL PROPERTY RIGHTS.** All title and intellectual property rights in and to the content of this Online Game is the property of the content owner(s) and may be protected by applicable copyright and other intellectual property laws and treaties. This Agreement grants you no ownership rights in such content. All rights not expressly granted are reserved by KONAMI. You do not have any personal property right in your Online character(s) or items and any attempt to sell or purchase such character(s) or Player's Information is strictly forbidden.

**7. DISCLAIMER OF WARRANTY.** TO THE MAXIMUM EXTENT ALLOWED BY LAW, KONAMI, ITS LICENSORS AND SUBCONTRACTORS DO NOT WARRANT ANY CONNECTION TO, TRANSMISSION OVER, OR RESULTS OR USE OF ANY NETWORK CONNECTION OR FACILITIES PROVIDED (OR FAILED TO BE PROVIDED) THROUGH THE ONLINE GAME. YOU ARE RESPONSIBLE FOR ASSESSING YOUR OWN HARDWARE AND TRANSMISSION NETWORK NEEDS.

THE ENTIRE RISK OF USE (INCLUDING WITHOUT LIMITATION ANY DAMAGE TO HARDWARE OR SOFTWARE) OF THE ONLINE GAME RESIDES WITH YOU.

EXCEPT AS PROVIDED HEREIN, THE ONLINE GAME AND ALL RELATED SERVICES ARE PROVIDED "AS IS" AND "AS AVAILABLE" BASIS FOR YOUR USE. TO THE MAXIMUM EXTENT PROVIDED UNDER LAW, KONAMI DISCLAIMS ALL WARRANTIES OF ANY KIND, WHETHER EXPRESS OR IMPLIED, INCLUDING BUT NOT LIMITED TO ANY WARRANTIES OF MERCHANTABILITY, FITNESS FOR A PARTICULAR PURPOSE, NON-INFRINGEMENT OF THIRD PARTY RIGHTS, AND THOSE ARISING FROM A COURSE OF DEALING OR USAGE OF TRADE, REGARDING THE ONLINE GAME AND THE INTERNET. KONAMI PROVIDES THE SERVICE ON A COMMERCIALLY REASONABLE BASIS AND DOES NOT GUARANTEE THAT YOU WILL BE ABLE TO ACCESS OR USE THE ONLINE GAME AT TIMES OR LOCATIONS OF YOUR CHOOSING, OR THAT KONAMI WILL HAVE ADEQUATE CAPACITY FOR THE SERVICE AS A WHOLE OR IN ANY SPECIFIC GEOGRAPHIC AREA.

KONAMI ASSUMES NO RESPONSIBILITY FOR ANY DAMAGES SUFFERED BY YOU, INCLUDING, BUT NOT LIMITED TO, LOSS OF DATA, ITEMS OR CHARACTERS FROM DELAYS, NONDELIVERIES, ERRORS, SYSTEM DOWN TIME, MISDELIVERIES, OR SERVICE INTERRUPTIONS CAUSED BY KONAMI, ITS LICENSORS AND SUBCONTRACTORS, OR BY YOU OR ANY OTHER MEMBER'S OWN ERRORS AND/OR OMISSIONS.

**8. LIMITATION OF LIABILITY.** YOU ACKNOWLEDGE AND AGREE THAT YOUR SOLE AND EXCLUSIVE REMEDY FOR ANY DISPUTE WITH KONAMI, ITS SUBSIDIARIES, LICENSOR OR AFFILIATES IS TO STOP USING THE ONLINE GAME AND TO CANCEL YOUR ACCOUNT. YOU ACKNOWLEDGE AND AGREE THAT KONAMI, ITS SUBSIDIARIES, LICENSOR OR AFFILIATES ARE NOT LIABLE FOR ANY ACT OR FAILURE TO ACT BY THEM OR ANY OTHER PERSON REGARDING CONDUCT, COMMUNICATION OR CONTENT ON THE ONLINE GAME OR USE OF THE ONLINE GAME. IN NO CASE SHALL KONAMI, ITS SUBSIDIARIES, LICENSOR, AFFILIATES, THEIR EMPLOYEES, OFFICERS, OR DIRECTORS (COLLECTIVELY, "KONAMI AFFILIATES") HAVE LIABILITY TO YOU EXCEED THE AMOUNT THAT YOU PAID TO KONAMI FOR THE GAME CD AND ONLINE GAME. IN NO EVENT SHALL KONAMI OR KONAMI AFFILIATES BE LIABLE FOR INCIDENTAL OR CONSEQUENTIAL DAMAGES ARISING FROM ANY CLAIM RELATED IN ANY WAY TO YOUR USE OF THE ONLINE GAME.

**9. SUSPENSION.** KONAMI may temporarily suspend the Online Game service in whole or in part without notice due to routine maintenance, emergency repairs, fire, earthquake, tidal wave, flood, volcanic eruption, war, strike, governmental action or failure to act, the act of any civil or military authority, act of god, or by any other causes beyond KONAMI's control whether or not similar to the foregoing, or any other reasons that KONAMI determines in its sole discretion that temporary suspension is deemed.

**10. MODIFICATION.** KONAMI at its sole discretion may modify the terms of this Agreement at anytime, and such modification becomes effective (2) days following the date of announcement at <http://www.konami.com/g/>. You are responsible for reviewing the terms of the Agreement at <http://www.konami.com/g/> periodically. KONAMI is not responsible for any loss or damage arising from the user failing to confirm the contents of this Agreement. By accepting this Agreement and by playing the Online Game, you agree to be bound by all current terms of the Agreement. To print out a current copy of this Agreement using your computer, go to <http://www.konami.com/g/>.

**11. INDEMNITY.** You agree to indemnify, defend and hold KONAMI, its partners, licensors, contractors, officers, directors, employees, and agents harmless from all damages, losses and expenses arising directly or indirectly from your acts and omissions to act in using the Online Game pursuant to the terms of this Agreement. KONAMI reserves the right, at its own expense, to assume the exclusive defense and control of any matter otherwise subject to indemnification by you.

**12. INJUNCTION.** Because KONAMI would be irreparably damaged if the terms of this Agreement were not specifically enforced, you agree that KONAMI shall be entitled, without bond, other security or proof of damages, to appropriate remedies including obtaining an interim injunction with respect to breaches of this Agreement, in addition to such other remedies as KONAMI may otherwise have under applicable laws.

**13. TERMINATION.** Both you and KONAMI have the right to terminate or cancel your account at any time. You understand and agree that if the provision of Online Game or your account is cancelled or terminated at any time, for any reason: (1) you will not be entitled to any refund pro rata of any fees or unused access time; (2) you will lose any characters developed or information accumulated, if any, and you will not have the right to transfer, sell or otherwise assign any characters or items to anyone else; and (3) when applicable, you may not access the Online Game in any manner or for any reason, including via any other account. KONAMI reserves the right to terminate the Online Game at any time without further obligation to you. KONAMI may retire terminate the provision of the Online Game after 30 days notice posted on <http://www.konami.com/g/>.

**14. ENFORCEABILITY.** If a provision of this Agreement shall be held invalid or unenforceable, in whole or in part, such provision shall be modified to the minimum extent necessary to make it valid and enforceable, and the validity and enforceability of all other provisions of the Agreement shall not be affected thereby.

**15. CONNECTION RESTRICTIONS.** Please use this software purchased in your own country. KONAMI has no liability for using and accessing the Online Game from a country other than that where this software was sold.

# GET YOUR GROOVE ON IN THE ARCADE

- Choose from over 300 songs
- Participate in worldwide internet ranking
- Meet other DDR players in your area
- Show off your dancing skills!



Visit [www.konami.jp/bemani/ddr/sn/](http://www.konami.jp/bemani/ddr/sn/) for more info!

"KONAMI" is a registered trademark of KONAMI CORPORATION. "Dance Dance Revolution" is a registered trademark of Konami Digital Entertainment Co., Ltd. "Dance Dance Revolution Supernova" is a trademark of Konami Digital Entertainment Co., Ltd. © 1998 2006 Konami Digital Entertainment Co., Ltd.

Inspired by Konami's Dance Dance Revolution!

PRODUCED IN ASSOCIATION WITH KONAMI AND KOL

# Dance Revolution™

**A NEW TV SERIES**

debuting September 16, 2006

featuring the  
**Slumber Party Girls**

Hosted by Radio KOL's  
**DJ Rick Adams!**

**HOT NEW DANCE  
COMPETITIONS!**

**kOL**  
**SECRET SLUMBER  
PARTY™**

on **CBS**

Check your local listings  
and tune-in!

[www.DanceRevolutionTV.com](http://www.DanceRevolutionTV.com)



## WARRANTY

Konami Digital Entertainment, Inc. warrants to the original purchaser of this Konami software product that the medium on which this computer program is recorded is free from defects in materials and workmanship for a period of ninety (90) days from the date of purchase. This Konami product is sold "as is," without express or implied warranty of any kind, and Konami is not liable for any losses or damages of any kind resulting from use of this program. Konami agrees for a period of ninety (90) days to either repair or replace, at its option, free of charge, any Konami product, postage paid, with proof of date of purchase, at its Factory Service Center. This warranty is not applicable to normal wear and tear. This warranty shall not be applicable and shall be void if the defect in the Konami software product has arisen through abuse, unreasonable use, mistreatment, or neglect.

THIS WARRANTY IS IN LIEU OF ALL OTHER WARRANTIES AND NO OTHER REPRESENTATIONS OR CLAIMS OF ANY NATURE SHALL BE BINDING ON OR OBLIGATE KONAMI. ANY IMPLIED WARRANTIES APPLICABLE TO THIS SOFTWARE PRODUCT, INCLUDING WARRANTIES OF MERCHANTABILITY AND FITNESS FOR A PARTICULAR PURPOSE, ARE LIMITED TO THE NINETY (90) DAY PERIOD DESCRIBED ABOVE. IN NO EVENT WILL KONAMI BE LIABLE FOR ANY SPECIAL INCIDENTAL OR CONSEQUENTIAL DAMAGES RESULTING FROM POSSESSION, USE OR MALFUNCTION OF THIS KONAMI PRODUCT.

Some states do not allow limitations as to how long an implied warranty lasts and/or exclusions or limitations of incidental or consequential damages so the above limitations and/or exclusions of liability may not apply to you. This warranty gives you specific rights, and you may also have other rights which vary from state to state.

If you experience technical problems with your game, please call our Warranty Services number at (650) 654-5687, from 9:00 am to 5:30 pm PST, Mon-Fri.

Konami Digital Entertainment, Inc.  
1400 Bridge Parkway  
Redwood City, CA 94065

## CONSUMER SUPPORT

If you feel stuck in the game, or just need a boost, don't worry!  
You can call the Konami Game Hint & Tip Line for help on many Konami games.

Konami Game Hint & Tip Line: 1-650-801-0465


Hints are available 24 hours a day. Availability is subject to change.

Become a **KONAMI INSIDER**

Register now to become a "Konami Insider" at [www.konami.com/gs/](http://www.konami.com/gs/) to be automatically entered in a monthly drawing to win FREE games and receive exclusive game play tips and product news!



# Coming Holiday 2006



The closest thing to being a contestant without going to an audition!



- American Idol mode - the first game that allows you to perform and sing as a contestant in the American Idol competition
- Sing along to 40 all new songs, impress the judges and gain the popularity of the crowd to become the next American Idol
- Customize your character, or use the EyeToy™ USB Camera (for PlayStation®2) to put yourself into the game

PlayStation 2



FREMANTLEMEDIA



Konami Digital Entertainment, Inc., 1400 Bridge Parkway, Redwood City, CA 94065

© 2006 Konami Digital Entertainment, Inc. Game Engine Code © 2006 Harmonix Music Systems, Inc. Developed by Blitz Games. Published by Konami Digital Entertainment, Inc. under license from Konami Digital Entertainment Co., Ltd. "KONAMI" "KARAOKE REVOLUTION" and "BEMANI" are registered trademarks of KONAMI CORPORATION. Blitz Games & the Blitz Rings logo are registered trademarks of Blitz Games Limited. © 2006 FremantleMedia North America, Inc. American Idol is a trademark of 19 TV Limited and FremantleMedia North America, Inc. Based on the television program "American Idol" produced by FremantleMedia North America, Inc. and 19 TV Limited. Licensed by FremantleMedia Licensing Worldwide. www.americanidol.com "Dance Dance Revolution" is a registered trademark of Konami Digital Entertainment Co., Ltd. "Dance Dance Revolution Supernova" is a trademark of Konami Digital Entertainment Co., Ltd. © 1998 2006 Konami Digital Entertainment Co., Ltd. Developed & Published by Konami Digital Entertainment, Inc. under license from Konami Digital Entertainment Co., Ltd. "PlayStation" and the "PS" Family logo are registered trademarks of Sony Computer Entertainment Inc. EyeToy is a trademark of Sony Computer Entertainment Europe. Requires PlayStation 2 computer entertainment system (sold separately). The ratings icon is a registered trademark of the Entertainment Software Association.

**KONAMI**

RATING PENDING

RP

Visit [www.esrb.org](http://www.esrb.org) for more ratings information

ESRB CONTENT RATING

[www.esrb.org](http://www.esrb.org)